#### **TEXAS COMMUNITY COLLEGES SERVE THE STATE AT SCALE**



47%

Community colleges are the **LARGEST** sector of higher education in Texas.

Institution Type	Fall 2019 Enrollment	% Of Enrollment
COMMUNITY COLLEGES	748,478	47.3%
Texas State Technical College	11,694	0.7%
Lamar State Colleges	9,116	0.6%
Public Universities	657,985	41.6%
Public Medical Institutions	26,169	1.7%
Private Institutions	129,484	8.2%

70%

Of All Freshmen & Sophomores in Higher Education



92%



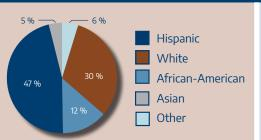
93%



Of All Dual Credit Enrollments (187,846 students)

### Community Colleges Reach a **DIVERSE** and **UNDER-SERVED** Population

Enrollments Reflect the **DIVERSITY** of Texas



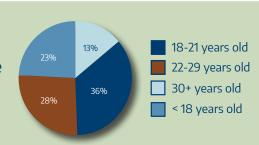
44%

Of Credentials Awarded to ECONOMICALLY DISADVANTAGED Students

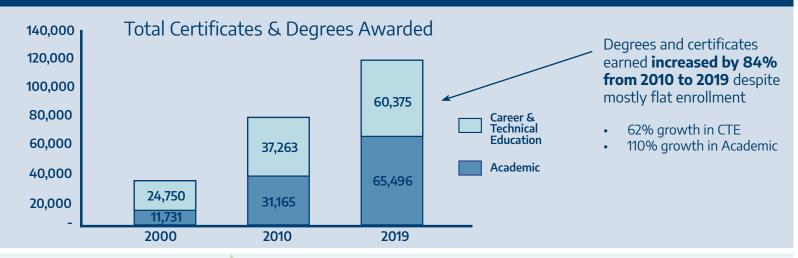
72%

Of **ALL MINORITY**Freshmen &
Sophomores in
Higher Education

Community Colleges Serve Students of **ALL AGES** 



### Community colleges meet the needs of a **GROWING** Texas



Texas Community Colleges
Provide a **PATHWAY** to
University

71 %

34%

Of All FY2019 bachelor's degree graduates had **some transfer credits** from a two-year college

Of All FY2019 bachelor's degree graduates had **more than 30** transfer credit hours from a two-year college

#### **ACCESS** to Higher Education Is Our Mission

## Texas Ranks 4th in **AFFORDABILITY**

Average Tuition & Fees Public, two-year, 30 SCH

Rank	State	\$\$\$
1	California	\$1,268
2	New Mexico	\$1,666
3	Arizona	\$2,152
4	TEXAS	\$2,209
**Nat	ional Avg.	\$3,243

## Graduates Finish with LESS DEBT

Average Graduate Debt

Institution	% with debt	Average debt
COMMUNITY COLLEGES	31%	\$15,422
Public University	59%	\$25,635

# Texas Remains **ACCESSIBLE**

Debt as % of First-Year Wages for Graduates

**Percent** 

Institution

COMMUNITY COLLEGES	38%
Public Universities	61%

INFOGRAPHIC DATA SOURCE: Texas Higher Education Coordinating Board Almanac 2020